# Nero® Collection



We take the worry out of protecting what's valuable to you. Lockwood: no worries®







# NERO® COLLECTION



# Master the Mood with Lockwood

The Lockwood Nero Collection provides a sensuous quality that complements contemporary décor; adding a defining design element to any space.

## **Contents**









Entrance

Pull Handle

page 4

Velocity® Large Rose

Element Lever

page 6

Velocity® Small Rose

Leversets

page 9

**Velocity® Small Rose** 

Escutcheons

page 12



#### **Cavity Sliding**

Door Lock

page 15



#### FP2

Flush Pull

page 17



#### 724 Series

Slide Arm Door Closer

page 19



#### Nexion® Mechanical

Entrance Lockset

page 21



#### Paradigm® 005

Double Cylinder Deadbolt

page 24



#### Outland

Sliding Door Track

page 27



# **Entrance Pull Handle**



The Lockwood 143/146/147 Entrance Handles are constructed using the finest materials to incorporate the maximum standards in style, durability, finish and design.

#### **Style and Variety**

Combining fit for purpose with the epitome of style, the Lockwood Entrance Handles offer a high quality solution to the requirements of both residential and commercial markets.

#### **Fitting For Various Doors**

Comes supplied with spigots to suit 10 – 12mm thick glass doors as well as aluminium and timber doors up to 50mm thick.

#### **Application**

Suitable for use on timber or aluminium frame as well as glass doors; making them the ideal choice for commercial, industrial and residential applications.

Multi Fix - timber, aluminium or glass doors

#### Product Detail<sup>,</sup>

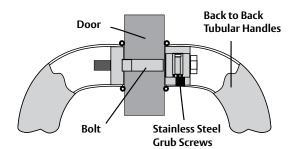
Materials

Constructed of 304 grade stainless steel, suitable for use in external environments

#### Standards and Compliance



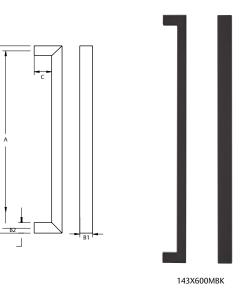
Disabled Access - AS1428.1



# **Entrance Pull Handle**

143					
Dimensions					
	Α	B1	B2	C	D
143x300MBK	300mm	30mm	15mm	35mm	315mm
143x450MBK	450mm	30mm	15mm	35mm	465mm
143x600MBK	600mm	30mm	15mm	35mm	615mm
Fixing					







Timber

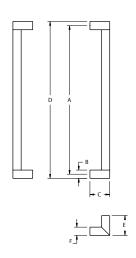
Disabled Accessible AS1428.1

2 x 62mm M6 Bolts - 8.5mm hole

2 x 32mm M6 Bolts - 13mm hole

146						
Dimensions						
	Α	В	C	D	E	F
146x450MBK	450mm	25mm	60mm	475mm	60mm	25mm
146x600MBK	600mm	25mm	60mm	625mm	60mm	25mm
Fixing						
Timber	2 x 80mm M8 Bolts - 8.5mm hole					
Glass	2 x 40mm M8 Bolts - 13mm hole					

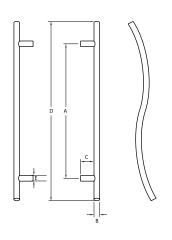
Disabled Accessible AS1428.1






147					
Dimensions					
	Α	В	C	D	E
147x450MBK	450mm	19mm	45mm	600mm	19mm
Fixing					
Timber	2 x 62mm M8 Bolts - 8.5mm hole				
Glass	2 x 32mm M8 Bolts - 13mm hole				

Disabled Accessible AS1428.1





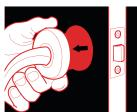


The Velocity Series is a stylish range of door furniture suitable for use in residential dwellings.

Designed to suit common door preparations in the Australasian market, Velocity is ideal for both new and retrofit applications.

#### Retrofitable

Fits majority of doors with 54mm hole.















#### **Features and Specifications**

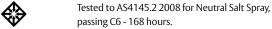
- All fixings are concealed beneath a removable rose trim providing a crisp and clean presentation desired by the discerning home owner
- Simple twist and tighten fixing method with pre-assembled lever set allows for super easy and fast installation
- The rose fits 50mm or 54mm diameter holes making is suitable for retrofit and common door preparations

ľ	Ü	O	a	u	Cl	4	יע	et	ta	Ш	S	

Rose Dimensions	63mm by 12.5mm - Round Rose 66.5mm by 12.5mm - Square Rose
Materials	Solid zinc die-cast with steel rose trims
Latches	Passage sets are available with a 60mm backset tubular latch. Privacy sets are supplied with a 60mm backset privacy latch which includes an activating pin for the inside of the door and an external emergency release function. The latch is automatically released when the internal handle is operated and is easily adapted for both open in and open out applications. All latches are supplied with industry standard "D" strikes.
<b>Door Thickness</b>	32mm to 45mm hinged doors
Finishes	Matt Black (MBK)

#### Standards and Compliance

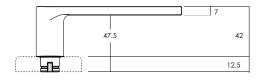
D5 Tested to AS4145.2 2008 for Durability passing D5 - 100,000 cycles.




Not suited to coastal applications



122mm Length Projection 54.5mm **Finger Clearance** 47.5mm





VEL1/L1MBKDP VEL1/L2MBKDP **Part Number** VEL1/L3MBKDP VEL1/L4MBKDP

VEL2/L1MBKDP VEL2/L2MBKDP Part Number VEL2/L3MBKDP VEL2/L4MBKDP

VEL3/L1MBK VEL3/L2MBK **Part Number** VEL3/L3MBK VEL3/L4MBK







Lever 3 - Element™






Square Rose Passage Trim

Part Number VES1-TRIMMBK


\* Pack of 2



Square Rose Privacy Trim

Part Number VES2-TRIMMBK

\* Pack of 2



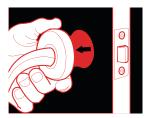




The Velocity Small Rose Series is a stylish range of door furniture suitable for both residential and semicommercial applications. Designed primarily for new installation on timber doors, the range incorporates functionality for use with Mortice Locks in addition to Passage, Privacy and Dummy Levers.

#### Installation

Suits door thickness range of 32mm to 45mm.















#### **Features and Specifications**

- All fixings are concealed beneath a removable rose trim providing an aesthetically appealing installation
- Simple twist and tighten fixing method with pre-assembled lever set allows for super easy and fast installation
- Choose from two lever designs, the ever popular Element L3 lever and the AS1428.1 compliant Dianella L8 lever
- Accessories include AS1428.1 compliant turn, standard turn and privacy indicating emergency turns
- The 55mm rose suits up to 45mm door thickness commonly used with mortice locks or latches

Product Detai	ls
Rose Dimensions	55mm by 12.5mm - Round Rose 58mm by 12.5mm - Square Rose
Materials	Solid zinc die-cast lever with steel rose trims
Latches	Passage sets are available with a 60mm backset tubular latch. Privacy sets are supplied with a 60mm backset privacy latch which includes a locking pin for the inside of the door and an external emergency release function. The latch is automatically released when the internal handle is operated and is easily adapted for both open in and open out applications. All latches are supplied with industry standard "D" and "T" strikes.
<b>Door Thickness</b>	32mm to 45mm hinged doors
Finishes	Matt Black (MBK)

#### Standards and Compliance



Successfully tested up to 2 hours on fire door assemblies in accordance with the Australian Standard AS1905.1 2005 - Part 1: Fire Resistant Doorsets when used with Lockwood Synergy or Selector mortice locks

**D8** 

Tested to AS4145.2 2008 for Durability passing D8 - 500,000 cycles



Tested to AS4145.2 2008 for Neutral Salt Spray, passing C6 - 168 hours

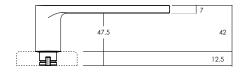


AS1428.1 Compliance.

The range includes AS1428.1 compliant levers and turns

#### Element™ - Lever 3

Length 122mm
Projection 54.5mm
Finger Clearance 47.5mm





#### Mortice Lock Leverset

Part Number VSR0/L3MBK

#### Passage Leverset

Part Number VSR1/L3MBK

#### Privacy Leverset

Part Number VSR2/L3MBK

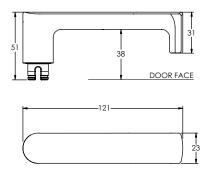
#### Dummy Lever

Part Number VSR3/L3MBK





# Dianella™ - Lever 8 Length 121mm Projection 51mm Finger Clearance 38mm Disabled Accessible AS1428.1



# Mortice Lock Leverset Part Number VSRO/L8MBK

Passage Levei	rset	
Part Number	VSR1/L8MBK	



Privacy Leverse	
Part Number	VSR2/L8MBK




Square Rose Passage Trim

Part Number

VSS1-TRIMMBK

\* Pack of 2




Square Rose Privacy Trim

**Part Number** 

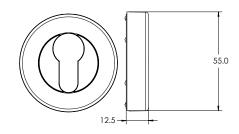
VSS2-TRIMMBK

\* Pack of 2



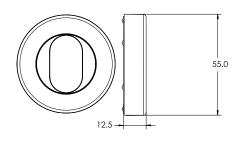
# Euro Cylinder Escutcheon Part Number VSR5/MBK Height 55mm Depth 12.5mm Supplied with

2x Wood Screws



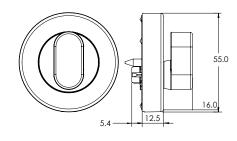


Oval Cylinder Escutcheon			
Part Number	VSR6/MBK		
Height	55mm		
Depth	12.5mm		
Supplied with 2x Wood Screws			





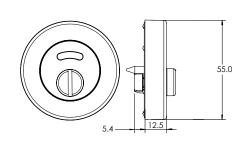
Standard Turnkr	nob
Part Number	VSR7/MBK
leight	55mm
Depth	12.5mm
Handing	Not required
upplied with x Wood Screws x Short Tail Bar x Medium Tail Bar x Tail Bar Spring	
1x Instructions (1220-321)	





Privacy Indicating Emergency Turn				
Part Number	VSR8/MBK			
Height	55mm			
Depth	12.5mm			
c 1: 1 ::1				

Supplied with 2xWood Screws 1x Emergency Tail Bar 1x Instructions (1220-321)





Disabled Accessible Turnknob		
Part Number	VSR9/MBK	
Height	55mm	
Depth	12.5mm	
<b>Turn Snib Length</b> 52mm		
<b>Handing</b> Site handable		

# 52.0



#### Supplied with

2x Wood Screws

1x Tail Bar (short)

1x Tail Bar (medium)

1x Tail Bar Spring

1x Instructions (1220-321)

\* Pack of 2



# **Cavity Sliding Door Lock**



The Lockwood sliding door lock range is possibly the most innovative and aesthetically pleasing lock for a cavity sliding door in Australasia. Combining elegance and ease of use, the Lockwood Cavity Sliding Door Lock range is ideal for any home décor and privacy solution.

Currently available with the privacy latch model, offering the perfect solution for residential bathroom sliding doors.

#### **Features and Specifications**

 Fitted flush against the panel of the sliding door for full recess into the door cavity

#### Retractable door pull

Designed after extensive research, the sliding cavity door lock features an innovative retractable door pull which combines style with functionality.

Product Details		
Cross Drill	25mm	
Door Thickness	32* to 40mm for timber doors *Requires spacer ring (included)	
Finishes	Matt Black (MBK)	
Latch Backset	60mm	
Prep Hole	54mm	
Strike	Box strike or pip strike (passage)	
Materials	Furniture plate: Zinc Alloy Bolt: Nickel Plated Zinc (12.4mm projection) Bolt Beak: Stainless Steel Front End Plate: Stainless Steel Retractable Door Pull: Zinc Plated Strike Plate: Stainless Steel Strike Box: Zinc Plated	

# **Cavity Sliding Door Lock**

#### 7400 Privacy Set

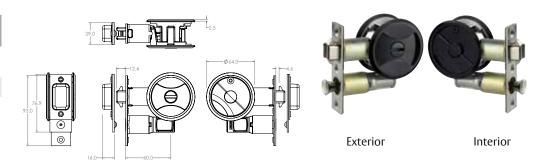
Part Number Finish
7400MBKDP Matt Black

#### Outside

Emergency release button opened by coin or screwdriver

#### Inside

Locked or unlocked by turn-plate



# **FP2 Flush Pull**



The Lockwood Nero® Flush Pull offers multiple solutions for flush mount door furniture.

#### **Application**

Suited to numerous applications which require the door furniture to be flush with the surface of the door.

#### **Product Details**

Materials Stainless Steel

#### Standards and Compliance

**C6** 

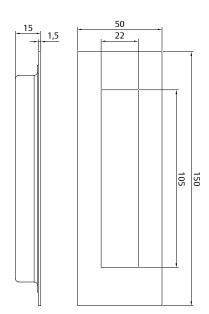
These products have been successfully tested in accordance with AS 2331-3.1: 2001. Neutral Salt Spray Test (NSS TEST). Passing C6 Corrosion Resistance - 168 hours

# **FP2 Flush Pull**



#### **Features and Specifications**

- Stainless steel flush pull
- Trade packed, complete with fixing screws





# 724 Series Slide Arm Door Closer



The Lockwood Rack & Pinion Slide Arm Series provides for a cleaner, more aesthetic appearance on the door whilst utilizing the same robust features and benefits of Rack and Pinion functionality.

Specifications	
Power	EN adjustable 2 to 4
Back check (BC)	Adjustable
Hold Open	Adjustable. Hold-open can be set at any angle up to 150° of opening
Handing	Non-handed. Suitable for left or right hand doors
Cover	Clip-on
Materials	Extruded aluminium body manufactured from high-performance silicon alloy
Mechanism	Rack and pinion design
Mounting	Regular and over-door
Valves	Adjustable closing and latching speed valves with overload protection.

#### Standards and Compliance

Tested on fire door assemblies up to 4 hours in accordance with Australian Standard AS1905.1-1997, Part 1: Fire Resistant Doorsets The Lockwood 724SR series closer has been successfully tested upto four hours (depending on type of doorset) on fire door assemblies in accordance with Australian Standard AS1905.1:2005, Part: Fire Resistant Door sets.



Note: Hold open option is not approved on any fire door.



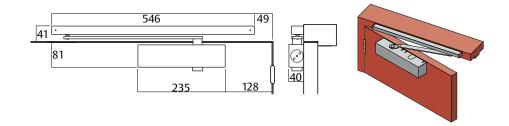
## 724 Series Slide Arm Door Closer

#### 724SR Slide Arm Pull Sid $\epsilon$

#### **Part Numbers**

#### 724SRBLK

Closer installed on pull side of door. This mounting position permits opening of 130°.

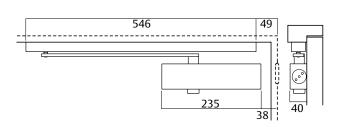


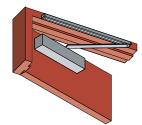
#### 724SR Slide Arm Push Side

#### **Part Numbers**

#### 724SRBLK

Closer installed on push side of door. This mounting position permits opening of 115°.



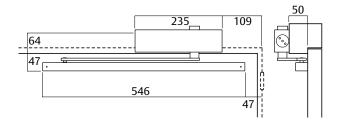


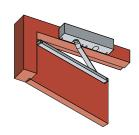
#### 724SR Slide Arm Over Door Mounting Push Side

#### **Part Numbers**

#### 724SRBLK

Closer installed on push side of door and top rail where conditions do not allow parallel mounting. This mounting position permits opening of 115°.





# Nexion® Mechanical Entrance Lockset

The Nexion Entrance Lockset represents the next generation in home security.

Designed and manufactured to the highest standards of quality, the Lockwood Nexion has set the benchmark for safety, security and style. The Nexion offers the ultimate protection for your home and family.

#### **Features and Specifications**

- Three mode security: Secure, Safety and Passage mode provides excellent security without compromising convenience
- LockAlert® indicator shows lock status at a glance
- SafetyRelease™ automatically unlocks the inside handle upon entry to minimise the risk of being locked in
- High security latch
- Box strike with concealed crossgrain door frame strengthening screw
- Can be keyed alike to other Lockwood door locks as well as builder's key systems

Product Details		
Backset	60mm as supplied 70mm optional (order part 530-222SC)	
Case	High purity zinc alloy	
Door Thickness	35 to 45mm	
Finishes	Matt Black (MBK)	
Handles	Element Lever 3	
Latch	13mm projection brass bolt	
Strike	Box strike with concealed crossgrain door frame strengthening screw	
Templates	Installation template included	
Handing	Adjustable handing by set screw	
Cylinder	Internal and external 5 pin tumbler mechanism with 6 pin capability Brass cylinders and brass barrels	

#### Standards and Compliance

A

to suit fire door sets with a fire resistance level of up to 1 hour on fire door assemblies in accordance with Australian Standard AS1905.1:2005 Fire Resistant Doorsets. The fire rated option is achieved with a standard Nexion Vision Entrance Lockset and the optional fire rated kit (order NXVFRKIT).

The locksets can be optioned

**SL7** (Security) Australian Lock Standard (AS4145.2.2008)

D8 (Durability) Australian Lock Standard (AS4145.2.2008)

C5 (Corrosion) Australian Lock Standard (AS4145.2.2008)

CE Approved

C

C-tick certified



## Nexion® Mechanical Entrance Lockset

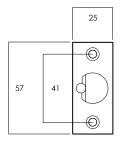
#### **Keying**

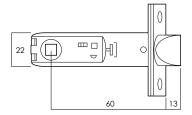
- Supplied individually keyed with two keys per lock
- 78,000 key combinations
- Key blank KB2015P

**Restricted Special Keying** Lockwood locks can be keyed to a number of controlled and/or specially keyed systems. These range from legally protected keys to protect against unauthorised duplication, which can also include specially designed key systems such as master key systems, which allow for different levels of mechanical access control.

Please refer to Lockwood Keying Catalogue or contact your local sales office or customer service for specific information.

#### **Latch Dimensions**







#### Kinetic Defence® Bump and pick resistant.



#### **Deadlatch Bolt** 13mm projection brass bolt.



#### SafetyRelease™ Minimises the risk of being locked in.



#### 2 Keys Included Can be keyed alike to other

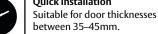
Lockwood door locks.



LockAlert® Interior Indicator shows lock



#### **Quick Installation**





#### Safety Mode

status at a glance.

Securely locked from outside and free from inside.



#### Retrofitable

Fits majority of doors with 54mm hole.



#### Secure Mode

Securely locked from both inside and outside. For when nobody is home.



#### Passage Mode

Free to enter from outside and free to exit from inside.



ķ

# Paradigm® 005 Cylinder Deadbolt



The Paradigm® 005 Double Cylinder Deadbolt is the premium security solution with its innovative safety features. The contemporary styling can be combined with any lever or entrance handle to create an elegant security solution, ideal for residential and architectural applications.

#### **Key Features**

- Three function modes with DualSelect® provides combination of convenience and security
- High security cut resistant stainless steel bolt
- Safety Release™ automatically unlocks internal knob upon key entry from outside
- LockAlert® indicator shows lock status at a glance
- Available in round or square rose

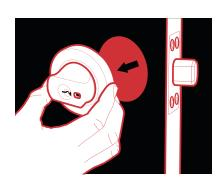
#### **Restricted Special Keying**

Lockwood locks can be keyed to a number of controlled and/or specially keyed systems. These range from legally protected keys to protect against unauthorised duplication, which can also include specially designed key systems such as master key systems, which allow for different levels of mechanical access control.

Please refer to Lockwood Keying Catalogue or contact your local sales office or customer service for specific information.

#### Retrofitable

Replace your existing Deadbolt. Fits 54mm hole. 60-70mm adjustable backset. 32-48mm door thickness.



Product Details	
Backset	60 to 70mm adjustable stainless steel bolt
Bolt	High security, cut resistant stainless steel bolt
Cylinder	5 pin tumbler mechanism Brass cylinder and brass barrel
Door Thickness	32–48mm 32–36mm doors require a spacer (Included)
Finishes	Matt Black (MBK)
Keying	Supplied individually keyed with two keys per lock, 78,000 key combinations, Key blank KB2015P
Materials	High purity zinc alloy
Strike	Box strike with concealed crossgrain door frame strengthening screw

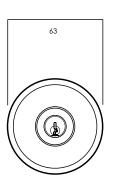
Standards and Compliance		
SL8	(Security) Australian Lock Standard (AS4145.2 - 2008)	
D8	(Durability) Australian Lock Standard (AS4145.2 - 2008)	
<b>C6</b>	(Corrosion) Australian Lock Standard AS4145.2 - 2008)	
K5	(Key Security) Australian Lock Standard AS4145.2 - 2008)	

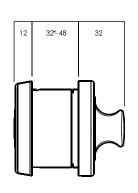
# Paradigm® 005 Cylinder Deadbolt

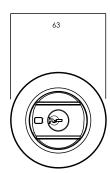
#### **Round Rose**











Exterior

Interior

\*32–36mm door thickness requires spacer ring (included)



#### Kinetic Defence®

Bump and pick resistant.



#### **Counterbalance Bolt**

Proportionally distributes the load between the door and door frame.



#### **DualSelect®**

Turn the key for safety mode. Turn the key further to select secure mode.



#### 2 Keys Included

Can be keyed alike to other Lockwood door locks.



#### SafetyRelease™

Minimises the risk of being locked in.



#### Retrofitable

Replace your existing Deadbolt. Fits 54mm hole. 60-70mm adjustable backset. 32-48mm door thickness.



#### **Anti-Corrosion**

Successfully tested in accordance with AS2332.3.1:2001 neutral salt spray test.



#### LockAlert®

Interior Indicator shows lock status at a glance.



#### Safety Mode

Securely locked from outside and free from inside.



#### **Secure Mode**

Securely locked from both inside and outside. For when nobody is home.



#### Passage Mode

Free to enter from outside and free to exit from inside.

**Part Number** 

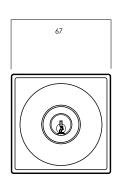
005/B1MBKDP

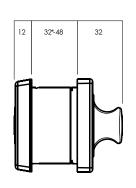
# Paradigm® 005 Cylinder Deadbolt

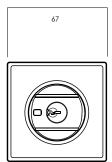
#### **Square Rose**











Exterior Interior

\*32–36mm door thickness requires spacer ring (included)



#### Kinetic Defence®

Bump and pick resistant.



#### **Counterbalance Bolt**

Proportionally distributes the load between the door and door frame.



#### DualSelect®

Turn the key for safety mode. Turn the key further to select secure mode.



#### 2 Keys Included

Can be keyed alike to other Lockwood door locks.



#### $Safety Release^{\scriptscriptstyle \mathsf{M}}$

Minimises the risk of being locked in.



#### Retrofitable

Replace your existing Deadbolt. Fits 54mm hole. 60-70mm adjustable backset. 32-48mm door thickness.



#### Anti-Corrosion

Successfully tested in accordance with AS2332.3.1:2001 neutral salt spray test.



#### LockAlert®

Interior Indicator shows lock status at a glance.



#### Safety Mode

Securely locked from outside and free from inside.



#### Secure Mode

Securely locked from both inside and outside. For when nobody is home.



#### Passage Mode

Free to enter from outside and free to exit from inside.

Paradigm Deadholt Square Rose

**Part Number** 

005/B2MBKDP



The Lockwood Outland Sliding Door Track Kit incorporates industrial design with the highest standards of quality. The Outland offers a classic barn door look with exposed steel straps that wrap beautifully around the nylon wheels; running smoothly along a flat bar track.

#### **Key Features**

- Easy to install, perfect for DIY installations
- High quality powder coat finish provides excellent durability
- Quiet operation with nylon bearing wheels

Product Details	
Material	Steel
Door Material	Timber
Door Thickness	35-45mm
Max Door Weight	80kg
Max Door Width	2m Kit - 1000mm 3m Kit - 1500mm
Finish	Black Powder Coat
Application	Internal doors only Two kits required for double door installation
Fixing	Outland track kits include fixing screws to suit masonry walls, as well as plasterboard walls, with timber support structures Tracks are pre-drilled with 450mm hole centres



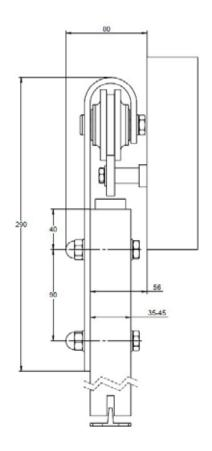
# **Outland Sliding Door Track**

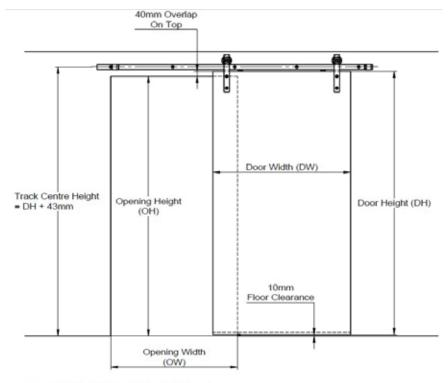
#### **Outland Sliding Door Track Kits**

Part Number	nber Description	
OTL2000BLK	2m Track and Hardware Kit	
OTL3000BLK	3m Track and Hardware Kit	

Kits include:			
Description	2m	3m	
Track (2m or 3m)	x1	x1	
Track wall spacers	x5	x7	
Hangers	x2	x2	
Door Stops	x2	x2	
Floor guide	x1	x1	
Anti-jump discs	x2	x2	







Door Width (DW) = OW + (2\*40mm)

Door Height (DH) = OH + 40mm Overlap on top - 10mm Floor Clearance





**Lockwood** is the leading brand in the Australasian locking industry. With an established reputation for high quality products, this iconic brand provides a wide range of locking solutions to residential housing, commercial, semi-commercial, building and industrial application markets. Lockwood is supported by an extensive distribution and after-sales support network. Our customers include retailers, architects, trade and industrial personnel, locksmiths and security dealers.

## **ASSA ABLOY**

**ASSA ABLOY** is the global leader in door opening solutions, dedicated to satisfying end-user needs for security, safety and convenience.

ASSA ABLOY is represented in all major regions, in both mature and emerging markets, with leading positions in New Zealand, Australia, Europe and North America.

As the world's leading lock group, ASSA ABLOY offers a more complete product range of door opening solutions than any other company in the market.





For full details of Lockwood Warranties, please visit www.assaabloy.co.nz/warranties

ASSA ABLOY New Zealand Ltd 6 Armstrong Road Albany, Auckland, 0632 New Zealand

nzsales@assaabloy.com Telephone +64 9 448 9188 assaabloy.co.nz

